

Apprenticeship Schedule of Training Logbook

Process Operator – Food Manufacturing

246T

2008

Apprenticeship Training Standard

The Apprenticeship Training Standard or herein after referred to as "Logbook" is a document issued to Apprentices who sign a Registered Training Agreement in the Province of Ontario as an official record of training. It is to be used by the Apprentice and Sponsor/trainer to guide the process of skills development in a particular trade.

Training As An Apprentice

- Ensure you, your sponsor, and your witness sign a Training Agreement with the Ministry of Labour, Immigration, Training and Skills Development. Once it is registered, you will receive a copy of the registered Training Agreement for your records.
- Notify the local Service Delivery Office immediately if any changes to contact information or training agreement, especially if you change sponsors.
- Review the Logbook regularly with your trainer and sponsor to discuss your progress, ask questions, seek feedback and have the trainer <u>sign-off on</u> <u>competencies</u>
- ✓ Keep an accurate record of the hours you work.
- Attend classroom training when it is offered.
- Apply for the financial incentives for which you are eligible.



Completing Your Logbook

 Complete the Sponsor Record Form – A form must be completed for each Sponsor/Trainer used during your apprenticeship.

Confirm Skill Sign-off is Complete

- You and your trainer sign-off each required skill to confirm that you have demonstrated competency in that skill.
- Shaded boxes in your Logbook mean the skills are optional and do not have to be confirmed by your trainer or sponsor. However, you are encouraged to complete them as part of your training.
- Confirm Skill Set Sign-off is Complete
 - After you and your trainer have signed-off all the required skills in a skill set, your sponsor signs the signature box on the form in Appendix C "Skill Set Completion for Sponsors" to confirm your completion of all competencies within each skill set.

This document is the property of the apprentice named inside and represents the official record of your training. For information about completing your apprenticeship, see inside of back cover.



Apprentice Name:				
Address:				
Phone Number:				
Email Address:				
Trade:				

Training Agreement # (for Compulsory and Non-Compulsory trades):

STO Account No. (for Compulsory trades only):

This document is the property of the Apprentice named herein and represents the official record of their training.

If you have questions about the use of this Logbook or about your Apprenticeship program, contact your local Service Delivery Office (see Appendix D in this book) or the Employment Ontario hotline at: 1-800-387-5656.

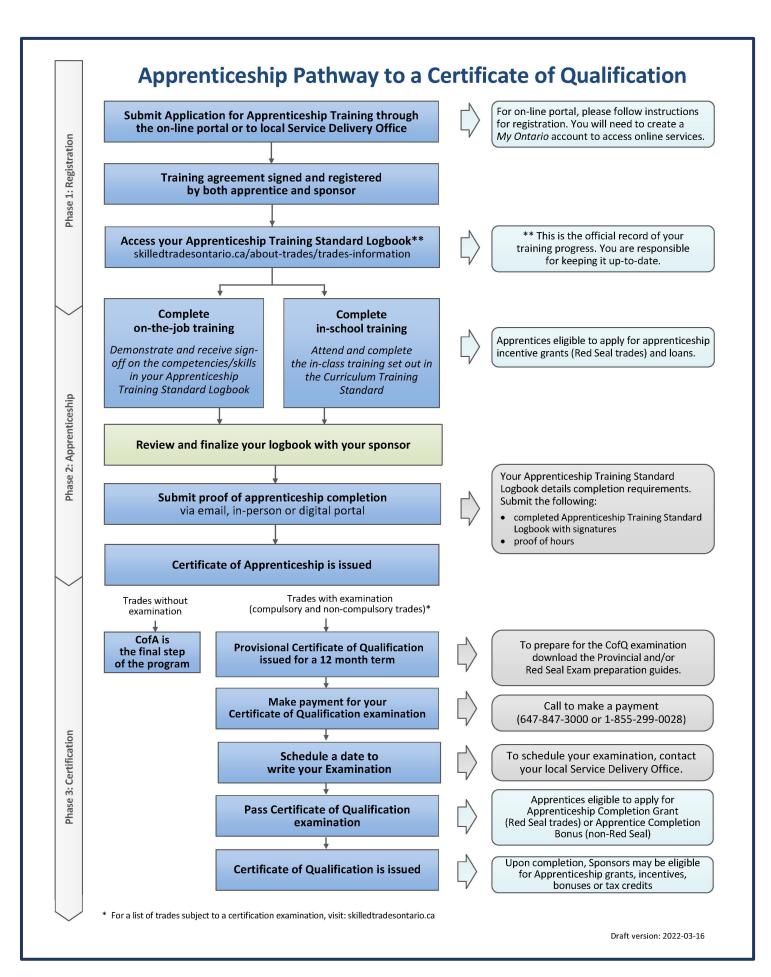


Table of Contents

Foreword: Purpos	se, Terms and Conditions of the registered Training Agreement	1
Trade Specific Re	esources and Links	2
Methodology-Sta	ndard Development	2
Introduction to the	e Logbook	3
Roles and Respo	nsibilities	4
Roles and	Responsibilities of the Apprentice	5
Roles and	Responsibilities of Sponsors and Trainers	6
Health and Safety	у	7
Apprenticeship P	rogram Summary/Guidelines	10
Scope of F	Practice	10
Program G	Guidelines	10
Program F	Requirements	11
Compulso	ry and Non-compulsory Classification	11
Skills for S	Success Summary	11
Standard o	of Performance	12
Training the Appr	entice - Tips for Apprentices, Sponsors and Trainers	13
Notice of Collection	on of Personal Information	15
List of Trainers		16
On-The-Job Trair	ning: General Performance Objectives	17
U6480.0	Work Safely	17
U6481.0	Employ Job Information Resources	20
U6482.0	Use and Maintain Tools and Equipment	22
U6483.0	Maintain Food Safety	24
U6484.0	Operate Raw Material Preparation and Processing Equipment	25
U6485.0	Maintain Operation of Food Process Equipment and Componer	ıts 27
U6486.0	Control Process Operations	29
U6487.0	Carry Out Process Control Procedures	31
Curriculum Learn	ing Outcomes	32
Level 1 Le	arning Outcomes	32
S0223	Food Safety and Security (81.0 hours)	32
S0224	Environmental (6.0 hours)	32

	Level 2 Lea	Irning Outcomes	33
	S0225	Electrical and Instrumentation (96.0 hours)	33
	S0226	Mechanical (39.0 hours)	33
	S0227	Communication and Computer Skills (18.0 hours)	33
	Level 3 Lea	rning Outcomes	33
	S0228	Continuous Quality Improvement (60.0 hours)	33
Definit	ions		34
Appre	ntice		34
Ready	v to Write Yo	ur Exam?	37
Instruc	ctions for Re	cording a Change in Sponsor	38
Spons	or Record #	1	39
Chang	je of Sponso	or Record #2	40
Chang	e of Sponso	or Record #3	41
Chang	e of Sponso	or Record #4	42
Appen	idix A — Ins	tructions for Apprenticeship Program Completion	43
Appen	idix B — Apj	prentice Completion Form	44
Appen	idix C — Ski	II Set Completion for Sponsors	45
Appen	idix D — Loo	cal Service Delivery Offices in Ontario	46
Comp	etency Analy	ysis Profile (CAP) Chart	i

<u>Please Note</u>: This Standard has been revised to reflect the visual identity of Skilled Trades Ontario (STO) which replaced the Ontario College of Trades on January 1, 2022. The content of this Standard may refer to the former organization; however, all trade specific information or content remains relevant and accurate based on the original date of publishing.

Please refer to STO's website: <u>skilledtradesontario.ca</u> for the most accurate and up to date information. For information about BOSTA and its regulations, please visit <u>Building</u> <u>Opportunities in the Skilled Trades Act, 2021 (BOSTA)</u>.

Any updates to this publication are available on-line; to download this document in PDF format, please follow the link: <u>Skilled Trades Ontario.ca.</u>

© 2022, Skilled Trades Ontario. All rights reserved. No part of this publication may be reproduced in any form whatsoever without the prior permission from Skilled Trades Ontario.

Maintained with transfer to Skilled Trades Ontario 2008 (V100)

Foreword: Purpose, Terms and Conditions of the registered Training Agreement

Purpose:

- Prior to starting official apprenticeship activities, the apprentice, sponsor and a witness are required to sign a Training Agreement.
- The Training Agreement that you have signed is an important legal document that outlines your responsibilities as an apprentice and the responsibilities of your sponsor.
- Once registered, this training agreement (or contract) marks the start of your formal agreement between the apprentice, the sponsor and the Ministry.
- For compulsory trades, the apprenticeship registration document must be accessible when working.

The Apprentice agrees:

- To inform the local Service Delivery Office of any change to your contact information or change in sponsor within 7 days;
- To follow the Sponsor's and Trainer's lawful instructions and make every effort to acquire the skills identified in the Logbook for the Trade which is part of the apprenticeship program established by Skilled Trades Ontario for the trade;
- To obtain written verification from the Sponsor and the Trainer(s) that the requirements in the Logbook for the trade have been met.
- When you receive an "Offer of Classroom Training", confirm your attendance by following the instructions in the offer. Failure to do so may result in losing your opportunity to attend school which delays the completion of your apprenticeship.

The Sponsor agrees:

- To ensure that the Apprentice is provided with the training required as part of the apprenticeship program established by Skilled Trades Ontario for this trade;
- To review the progress of training with the Apprentice, and with the Trainer(s) where the Sponsor and the Trainer are not the same party.
- Release your apprentice from work to attend in-school training without penalty to the apprentice.
- To maintain the journeyperson/apprentice ratio for your trade, if applicable.
- To monitor their apprentice(s) progress
- To ensure that the Trainer(s) verifies, in writing, when each skill identified in the Logbook for the trade has been successfully completed by the Apprentice;
- To contact the Ministry should any changes in your capacity to train, your contact information, or your apprentice's status in the program change.

Trade Specific Resource	Link
Red Seal Program	red-seal.ca
Apprenticeship in Ontario	ontario.ca/page/apprenticeship-ontario
Employment Ontario	employmentontario.ca
Service Canada	servicecanada.gc.ca
Building Opportunities in the Skilled Trades Act, 2021	Building Opportunities in the Skilled Trades Act, 2021, S.O. 2021, c. 28 - Bill 288 (ontario.ca)
Ministry of Labour, Immigration, Training and Skills Development	Ministry of Labour, Immigration, Training and Skills Development ontario.ca
Exam Preparation Guide	Exam Resources – Skilled Trades Ontario
Skills Zone (Ontario Skills Passport)	http://www.skillszone.ca/

Trade Specific Resources and Links

*Please note, all website addresses are current at time of printing

Methodology-Standard Development

A standard is developed with a broad group of trade representatives who form the initial working group. This includes subject matter experts/ tradespeople/ instructors and employers from a cross section of the sector/industry, with varying years of work experience in the field. The working group reviews, develops and recommends revision to the content of the standard. Their role also involves harmonizing and updating other supporting content for the product.

An essential part of the standard development is the validation process. This is the opportunity to have a broader representation of the sector provide feedback on the content of draft standard. This process is conducted in various ways and may include sending out a survey or the draft document (or both) directly to the sector. The comments received are reviewed by the working group and revisions are made as required based on a consensus model.

Introduction to the Logbook

This "on-the job" Logbook is the training standard for Process Operator – Food Manufacturing 246T and was developed by Skilled Trades Ontario in consultation with representatives from industry. It identifies all the skills associated with and required to learn the trade.

The Logbook is divided into skill sets, which are further divided into skills. These skill sets and skills are written in statements that describe what the Apprentice must perform and to what standard, in order to be considered competent in that skill.

The successful performance of these skills is tracked in the Logbook. Once achieved, this skills' sign-off, along with the completion of in-school program requirements or equivalent, is how the apprenticeship program is completed and apprentices receive a Certificate of Apprenticeship.

The Sponsor/trainer and Apprentice are required to sign-off and date each skill after the Apprentice has demonstrated proficiency in these skills. However, if a skill is shaded, it is optional and does not need to be signed-off, though it has been defined as a part of the scope of practice for the trade.

All practices described in this standard must be performed by the apprentice according to the specific criteria identified. In general, the standard of performance for this trade is to be performed according to all applicable jurisdictional codes and standards and all health and safety standards must be respected and observed.

All skills within the Apprenticeship Training Standard are to be performed, as applicable, according to and in compliance with the following:

- Occupational Health and Safety Legislation and Regulations;
- Other applicable legislation, regulation, codes and standards;
- Industry best practices;
- Company policies and procedures.

The information presented in this standard is, to the best of our knowledge, current at time of printing and is intended for general application. Please refer to the Skilled Trades Ontario website for the most accurate and up-to-date information: skilledtradesontario.ca

Roles and Responsibilities

Under the Building Opportunities in the Skilled Trades Act, 2021 (BOSTA)

Skilled Trades Ontario (STO) is responsible for:

- Establishing and maintaining qualifications;
- Establishing Apprenticeship Programs and other training programs including training Standards, curriculum standards and certifying examinations;
- Issuing certificates for the purposes of this Act such as Certificates of Qualification;
- Maintaining a Public Registry for compulsory trades <u>skilledtradesontario.ca/public-register/;</u>
- Determining whether the experience and qualifications obtained by applicants for a certificate of qualification who do not complete an apprenticeship are equivalent to those received through completing an apprenticeship (Trade Equivalency Assessments)
- Promoting the skilled trades and conducting research.
- Conducting research and evaluate whether a trade should be prescribed as a trade for the purposes of this Act and to make recommendations on these matters to the Minister.

Ministry of Labour, Immigration, Training and Skills Development (MLITSD) is responsible for:

- Classifying trades as compulsory trades;
- Prescribing scopes of practice for trades;
- Approving which persons may provide in-class training for apprenticeship programs (TDAs);
- Registering Training Agreements;
- Providing those who successfully complete an apprenticeship program with a certificate of apprenticeship (CofA);
- Administering examinations, including certifying examinations;
- Promoting the skilled trades and conducting research;
- Exercising such other powers and perform such other duties and functions as are provided for in this Act or the regulations.

For any matter related to your registered Training Agreement or completing your apprenticeship, you must contact your local Service Delivery Office.

Roles and Responsibilities of the Apprentice

An Apprentice is an individual who has entered into a registered Training Agreement (refer to Foreword: *"Purpose, Terms and Conditions of TA" page 1*) with a Sponsor to receive training in a trade as part of an apprenticeship program established by Skilled Trades Ontario. As an Apprentice, you have certain roles and responsibilities to follow throughout your apprenticeship training:

- 1. As an Apprentice, you signed the Training Agreement and have entered into a contract with the Ministry of Labour, Immigration, Training and Skills Development and your Sponsor.
- 2. If you are registered as an Apprentice in a compulsory trade, your name will automatically appear in the Skilled Trades Ontario Public Register.
- 3. You are responsible for informing the staff at your local Service Delivery Office regarding changes to the following:
 - Your Sponsor's address;
 - Your name and address; and/or,
 - Your Sponsor, including starting employment with a new Sponsor
- 4. As an Apprentice, you are responsible for completing skills or skill sets in this Logbook (as detailed in the *"Eligibility for Apprenticeship Program Completion"* section of this document) and ensuring that they are dated and signed by both you and your Trainer.
- 5. Once you have demonstrated competency in all the mandatory skills and received a sign off on each skill by your sponsor/trainer, you must have the Skill Set Completion Form completed and signed by your current Sponsor.
- 6. Submit your Logbook to your local Service Delivery Office.
- 7. Present your Apprentice Completion Form (Please refer to Appendix B), along with your authorized Logbook to your local Service Delivery Office.

Roles and Responsibilities of Sponsors and Trainers

Sponsors are responsible for ensuring all terms are met as per the registered Training Agreement. They are named on the registered Training Agreement as the entity responsible for ensuring Apprentices receive the training required as part of an apprenticeship program. As a signatory to this agreement, they are designated as the 'Signing Authority' for the Apprentice's Skill Set Completion Form and are required to attest to successful achievement by signing the appropriate box at the completion of each skill set. Some sponsors may also act as the Trainer.

A **Trainer** is an individual who oversees the performance of a task and sets the workplace expectations and practices for the Apprentice.

In compulsory trades, a Trainer must hold a valid Certificate of Qualification and be registered with Skilled Trades Ontario.

In non-compulsory trades, a Trainer is an individual who holds one of the following:

- A Certificate of Qualification;
- A Certificate of Apprenticeship in the trade; or,
- Has completed both the workplace-based training (competencies and/or hours as applicable) and classroom training components of the trade's apprenticeship program; or,
- Has workplace experience equivalent to the apprenticeship program) and has the skills outlined in the Logbook.

Competency means being able to perform to the required standard (please refer to *"Introduction to the Logbook"*). Trainers/Sponsors and Apprentices are required to sign-off and date the skills in the Logbook following each successful acquisition. The Logbook forms a record of this achievement.

The Trainer must provide their signature based on their assessment and professional judgment that the apprentice is competent in the skills described above. The Trainer's signature is not a general warranty or guarantee of the apprentice's future conduct.

Sponsors participating in this training program will be designated as the Signing Authority and are required to attest to successful achievement by signing the appropriate box included at the end of each skill set.

Health and Safety

Safe working procedures and conditions, accident prevention and the preservation of health are of primary importance for apprenticeship programs in Ontario. These responsibilities are shared and require the joint efforts of government, sponsors, employers, supervisors, workers, apprentices and the public to achieve the goal of making Ontario's workplaces safe and healthy.

The Occupational Health and Safety Act (OHSA) provides us with the legal framework and the tools to do this. It sets out the rights and duties of all parties in the workplace, placing ultimate responsibility on the employer for the health and safety of workers (in this case apprentices) by ensuring procedures, controls, and training are established for dealing with workplace hazards. Therefore, it is imperative that all parties become aware of circumstances that may lead to injury, illness or harm. Safe learning experiences and environments can be created by controlling the variables and behaviours that may contribute to or cause an accident injury or illness.

A sponsor who is not the employer is reminded that the employer has legal responsibilities respecting health and safety over the apprentice who is their worker. The sponsor should encourage safe work habits and adherence to the employer's occupational health and safety requirements for the workplace.

It is generally recognized that a positive attitude about safety in partnership with health and safety competency contributes to an accident-free environment. Everyone will benefit as a result of a healthy attitude towards the prevention of accidents.

Workers and apprentices can be exposed to a multitude of hazards and, therefore, should be familiar with the Occupational Health and Safety Act and regulations.

The Internal Responsibility System:

One of the primary purposes of the Occupational Health and Safety Act (OHSA) is to facilitate a strong Internal Responsibility System (IRS) in the workplace. To this end, the OHSA lays out the duties of employers, supervisors, workers, apprentices, constructors and workplace owners.

Workplace parties' compliance with their respective statutory duties is essential to the establishment of a strong IRS in the workplace.

Simply put, the IRS means that everyone in the workplace has a role to play in keeping workplaces safe and healthy. Workers and apprentices in the workplace who see a health and safety problem such as a hazard or contravention of the OHSA in the workplace have a statutory duty to report the situation to the employer or a supervisor. Employers and supervisors are, in turn, required to address those situations and acquaint workers with any hazard in the work that they do.

The IRS helps support a safe and healthy workplace. In addition to the workplace parties' compliance with their legal duties, the IRS is further supported by well-defined health and safety policies and programs, including the design, control, monitoring and supervision of the work being performed.

Roles and Responsibilities under the Occupational Health and Safety Act

Employer's Responsibilities include but are not limited to the following:

- Instruct, inform and supervise workers and apprentices to protect their health and safety.
- Appoint competent persons as supervisors.
- Inform a worker, apprentice, or a person in authority, about any hazard in the workplace and train them in the handling, storage, use, disposal and transport of any equipment, substances, tools, material, etc.
- Take every precaution reasonable in the circumstances for the protection of a worker/apprentice.
- In workplaces in which more than five workers are regularly employed, prepare and post a written occupational health and safety policy and set up and maintain a program to implement it.
- Prepare and post policies with respect to workplace violence and workplace harassment and develop programs supporting workplace harassment and workplace violence policies.
- Ensure knowledge of applicable legislative, regulatory, codes and standards so requirements to be followed are clear to all workers/apprentices.

Trainer/Supervisor Responsibilities include but are not limited to the following:

- Ensure that a worker or apprentice works in compliance with the Act and regulations.
- Ensure that any equipment, protective device or clothing required by the employer is used or worn by the worker or apprentice.
- Advise a worker/apprentice of any potential or actual health or safety dangers known by the supervisor.
- Take every precaution reasonable in the circumstances for the protection of workers.

Worker/Apprentice Responsibilities include but are not limited to the following:

- Work in compliance with the Act and regulations.
- Use or wear any equipment, protective devices or clothing required by the employer.
- Report to the employer or supervisor any known missing or defective equipment or protective device that may endanger the worker or another worker.
- Report any hazard or contravention of the Act or regulations to the employer or supervisor.
- Not remove or make ineffective any protective device required by the employer or by the regulations.
- Not use or operate any equipment or work in a way that may endanger any worker.

The Three Rights of Workers/Apprentices

The OHSA gives workers and apprentices three important rights:

- 1. The right to know about hazards in their work and get information, supervision and instruction to protect their health and safety on the job.
- 2. The right to participate in identifying and solving workplace health and safety problems either through a health and safety representative or a worker member of a joint health and safety committee.
- 3. The right to refuse work that they believe is dangerous to their health and safety or that of any other worker in the workplace.

Ministry of Labour, Immigration, Training and Skills Development

The Ministry of Labour, Immigration, Training and Skills Development conducts periodic inspections of workplaces to ensure that safety acts and regulations are being followed. Please direct any questions to the Occupational Health and Safety Contact Centre at 1-877-202-0008.

Apprenticeship Program Summary/Guidelines

Scope of Practice

The Scope of Practice for the trade of Process Operator – Food Manufacturing is set out in section 109 of Ontario Regulation 875/21 under BOSTA and reads as follows:

109. The scope of practice for the trade of process operator — food manufacturing includes operating, monitoring, adjusting and maintaining food processing units and equipment by doing the following:

- 1. Employing job information resources.
- 2. Transporting and storing process materials.
- 3. Maintaining process equipment and components.
- 4. Preparing raw materials and ingredients.
- 5. Controlling process operations.
- 6. Operating a central control room.
- 7. Carrying out process control procedures.

*While the Logbook draws on the scope of practice regulation (Section 109 of Ontario Regulation 875/21 under BOSTA). The Logbook does not purport to add to or modify the scope of practice as provided in regulation. *

Program Guidelines

On-the-Job Training Duration

Industry has identified 4000 hours as the benchmark necessary for any Apprentice to become competent in the skills required. There may be circumstances in which the duration varies from this guideline.

In-Class Training Duration

Industry has identified 300 hours of in-school training as the duration necessary for an Apprentice to complete the in-school curriculum for this program.

Total Training Hours

4300 hours

Journeyperson to Apprentice Ratio

Industry Recommended Ratios: While some of the trades regulated under BOSTA are subject to Journeyperson to Apprentice ratios set out in regulation, this trade is not one of them. Instead, **industry has recommended a Journeyperson to Apprentice ratio** guideline of 1 Journeyperson (or individual who is deemed equivalent to a journeyperson) to 1 Apprentice as the ratio necessary for an Apprentice to be properly trained on the job in this program.

Program Requirements

Compulsory and Non-compulsory Classification

Regulations under the *Building Opportunities in the Skilled Trades Act, 2021,* classify each trade as either "compulsory" or non-compulsory." This trade is non-compulsory.

It is the responsibility of an Apprentice to maintain a training record in the form of a Logbook. The Sponsor and Trainer are required to sign-off when competencies in the trade are achieved.

Skills for Success Summary

Skills for Success are needed in a quickly changing world for work, learning and life. They are foundational for building other skills and important for effective social interaction. Everyone benefits from having these skills as they help individuals get a job, progress at their current job and change jobs. They also help individuals become active members of their community and succeed in learning.

Through extensive research and consultations, the Government of Canada launched the new Skills for Success model renewing the previous Essential Skills framework to better reflect the needs of the current and future labour market.

The occupational specific Essential Skills profiles are available online. These will be updated over time to align with the new Skills for Success model found here: <u>Skills for</u> <u>Success model</u>

Standard of Performance

Process Operator: Food Manufacturing operates, monitors, adjusts and maintains food processing units and equipment. They are employed by food and beverage manufacturing and processing companies.

A Process Operator: Food Manufacturing performs the following:

- Demonstrates safe working practices and procedures;
- Employs job information resources;
- Uses and maintains tools and equipment;
- Maintains food safety
- Operates raw materials preparation equipment
- Maintains process equipment and componenets;
- Controls process operations;
- Carries out process control procedures

Process Operators are knowledgeable in:

- Food Safety and Security
- Environmental Management
- Electrical and Instrumentation
- Mechanical
- Communication and Computer Skills
- Continuous Quality Improvement

Benchmark/Guideline Total Training Timeframes: (On-The-Job And Off-The-Job):

4300 hours

Includes a minimum of 300 hours of in-school or equivalent correspondence training.

In general, the standard of performance for the trade of Process Operator – Food Manufacturing are to be performed, as applicable, according to and in compliance with the following:

Industry Safety Standards which are based upon:

- Occupational Health and Safety Legislation and Regulations;
- Jurisdictional legislation and regulations, codes and standards (municipal bylaws etc.)
- Company policies and procedures
- All applicable manufacturers specifications and engineering specifications

Training the Apprentice - Tips for Apprentices, Sponsors and Trainers

Tips for Apprentices

Remember, it takes time to learn. The following is a list of additional tips and tools to help make the most of your apprenticeship training:

- Practice safe work procedures early to create good habits;
- Use your Logbook as a journal to keep track of the skills you have achieved;
- Review your training plan with your Training Consultant, Trainer, or Sponsor;
- Discuss your training needs with your Trainer and/or Sponsor;
- Listen to the suggestions of your Trainer;
- Ask your Trainer questions if you are unsure of any skill you need to perform or any tools or equipment you need to use to perform your duties;
- Show enthusiasm and develop good work habits; and,
- Upon demonstration of competency, ensure that you and your Trainer sign-off the individual skills.

To get the most from this mentoring experience, request exposure to the full scope of the trade; meet regularly with your Sponsor/Trainer to discuss your progress, ask questions and seek feedback.

Tips for Sponsors

- Select Trainers with good communication skills and who work well with others;
- Ensure that the Apprentice always works under the direction of or has access to a qualified Trainer;
- Encourage Trainers to take upgrading courses (e.g. Train the Trainer, Mentor, Coach, etc.);
- Set out clear expectations and involve both the Apprentice and Trainer in developing the training plan
- Encourage safe work habits;
- Allow time for the Trainer to train and demonstrate skills to the Apprentice;
- Provide opportunities and time for the Apprentice to learn the trade;
- Ensure that the Apprentice receives the varied on-the-job trade training experience outlined in this document;
- Recognize good performance;
- Observe frequently;
- Provide constructive feedback and conduct regular performance reviews involving the Apprentice and Trainer;
- Use the Logbook as a monitoring tool and a part of regular performance evaluations; and,
- Complete the Skill Set Completion Form once the Apprentice has demonstrated competency in the skills.

• The detailed content listed for each skill is not intended to represent an inclusive list; rather, it is included to illustrate the intended direction for the skill acquisition.

Tips for Trainers

Trainers are responsible for ensuring the Apprentice is developing the skills outlined in this document. Here is a list of tips and tools to help Trainers in their supervision of Apprentices:

- Demonstrate model safe work habits;
- Provide opportunities and time for the Apprentice to learn the trade;
- Treat Apprentices fairly and with respect;
- Review the Logbook with the Apprentice and develop a training plan;
- Set out clear expectations and recognize good performance;
- Expose Apprentices to the full scope of the trade by providing training on the skills outlined in this document;
- Encourage and respond to all questions;
- Be patient;
- Explain, show and demonstrate the skill;
- Meet regularly with the Apprentice to discuss the apprentice's progress
- Provide continuous feedback;
- Sign-off skills when your Apprentice demonstrates competency, and,
- Use the Logbook as a guide to evaluate competence in each skill area. By using the Logbook, Trainers will be able to guide the process to and assist Apprentices to develop skills outlined in this document.

The best mentoring experience is when an Apprentice is given as much training/exposure to the full scope of the trade as possible. If this is not possible, help them to determine other ways this may be possible.

Notice of Collection of Personal Information

- 1. At any time during your apprenticeship training, you may be required to show this Logbook to the local Service Delivery Office. You will be required to submit the signed Apprenticeship Completion form to the Service Delivery Office in order to complete your program. The Service Delivery Office will use your personal information to administer and finance Ontario's apprenticeship training system, including confirming your completion and issuing your Certificate of Apprenticeship.
- 2. The Service Delivery Office will disclose information about your program completion and your Certificate of Apprenticeship to Skilled Trades Ontario, as it is necessary for Skilled Trades Ontario to carry out its responsibilities.
- 3. Your personal information is collected, used and disclosed by the Ministry of Labour, Immigration, Training and Skills Development under the authority of the *Building Opportunities in the Skilled Trades Act, 2021 (BOSTA).*
- 4. Questions about the collection, use and disclosure of your personal information by the Ministry may be addressed to the:

Manager, Employment Ontario Contact Centre Ministry of Labour, Immigration, Training and Skills Development 33 Bloor St. E, 2nd floor, Toronto, Ontario M7A 2S3 Toll-free: 1-800-387-5656; Toronto: 416-326-5656 TTY: 1-866-533-6339 or 416-325-4084

List of Trainers

Trainer's Name (Please Print)	Trainer's Signature	Date of start with Trainer (day/month/year)

On-The-Job Training: General Performance Objectives

U6480.0 Work Safely

General Performance Objective

Demonstrate safe working practices by identifying and taking corrective action against potential workplace health and safety hazards; handling, storing and disposing of hazardous workplace materials; complying with workplace legislation relating to health and safety; wearing and maintaining personal protective equipment, practicing good housekeeping in the workplace, implementing food safety and contamination control and applying lock out and tag out procedures in accordance with relevant legislation, manufacturer's recommendations and company policies.

Skills

U6480.01 Take corrective action against potential workplace health and safety hazards including: noxious fumes and dust, high sound levels, fires, elevated work sites, suspended loads, poor lighting, extreme temperatures, inadequate ventilation, confined spaces, untidy work sites and uncontrolled power sources so that the potential for personal injury and damage to equipment and the environment are minimized in accordance with applicable manufacturer's instructions, government regulations and company policies.

Trainer Print Name	*Trainer Signature
Apprentice Print Name	Apprentice Signature

* A Trainer may be a Supervisor or the competent employee designated by the Apprentice's Sponsor.

U6480.02 Handle, store and dispose of hazardous workplace materials including lead, gases, acids and solvents so that individuals are protected from injury, the environment from contamination and safety practices are followed in accordance with WHMIS, OHSA, manufacturer's instructions and company procedures and policies.

mm/dd/yy	Trainer Print Name	*Trainer Signature
mm/dd/yy	Apprentice Print Name	Apprentice Signature

U6480.03 Comply with workplace legislation relating to health and safety including the Workplace Hazardous Materials Information Systems (WHMIS) guidelines and the *Occupational Health and Safety Act*.

mm/dd/yy	Trainer Print Name	*Trainer Signature
mm/dd/yy	Apprentice Print Name	Apprentice Signature

U6480.04 Wear and maintain personal protective equipment where required including eye, ear, hand, head, respiratory, body and foot protection, ensuring that correct fit and optimum protection is provided to the wearer for the specific task performed in accordance with applicable government regulations, manufacturer's specifications and company policy.

mm/dd/yy	Trainer Print Name	*Trainer Signature
mm/dd/yy	Apprentice Print Name	Apprentice Signature

U6480.05 Practice good housekeeping in the workplace by ensuring that the workplace is clean, organized and free of obstructions, spills or fire hazards; that materials and equipment are cleaned and stored in designated areas after use and that protective barriers, UV shields and guards are erected so that accident or injury potential is minimized.

I	mm/dd/yy	Trainer Print Name	*Trainer Signature
1	mm/dd/yy	Apprentice Print Name	Apprentice Signature

U6480.06	Apply lockout and tag procedures and de-energizing procedures to electrical, mechanical, hydraulic and pneumatic equipment before commencing maintenance and overhaul, in accordance with the CEC, the BPVR, the OHSA, manufacturers' instructions and company policies and procedures.
	procedures.

Trainer Print Name	*Trainer Signature
Apprentice Print Name	Apprentice Signature

U6481.0 Employ Job Information Resources

General Performance Objective

Employ job information resources by determining in-house operation and maintenance requirements; communicating with co-workers; writing work reports; maintaining service documents; and applying manufacturing best practice requirements so that the information needed to plan and complete maintenance activities is made available and used.

Skills

U6481.01 Determine operation and maintenance requirements by reviewing manuals, manufacturers' specifications and recommendations, preventive maintenance schedule sheets and government regulations; identifying system and component types, capacities, tolerances and limitations, safety procedures, replacement procedures and in-house maintenance and licensing limitations and locating any other necessary information to complete maintenance processes in accordance with all regulations and company procedures.

mm/dd/yy	Trainer Print Name	*Trainer Signature
mm/dd/yy	Apprentice Print Name	Apprentice Signature

* A Trainer may be a Supervisor or the competent employee designated by the Apprentice's Sponsor.

U6481.02 Communicate with co-workers, supervisors, company representatives and other tradespersons by personal communication, telephone, postal service/letter and e- mail, ensuring that information delivered is concise, clear and accurate and is in accordance with company procedures or practices.

mm/dd/yy	Trainer Print Name	*Trainer Signature
mm/dd/yy	Apprentice Print Name	Apprentice Signature

U6481.03 Write work reports including standard work documentation as well as safety reports, injury reports, environmental reports and maintenance charts by completing them manually or using a computer system, ensuring that written reports are concise, detailed, clear, accurate and timely, in accordance with company practices or procedures.

mm/dd/yy	Trainer Print Name	*Trainer Signature
mm/dd/yy	Apprentice Print Name	Apprentice Signature

U6481.04 Maintain service documents including service call sheets, work orders, work performance sheets, logbooks and lot number tracking and traceability documents, ensuring that all procedures are documented and recorded in accordance with employer's specifications and practices.

mm/dd/yy	Trainer Print Name	*Trainer Signature
mm/dd/yy	Apprentice Print Name	Apprentice Signature

U6481.05 Apply manufacturing "best practice" requirements to food and beverage handling and processing activities including control of foreign substances and sanitation procedures ensuring that all procedures and maintenance tasks are documented and recorded in accordance with industry recommendations and company practices.

mm/dd/yy	Trainer Print Name	*Trainer Signature
mm/dd/yy	Apprentice Print Name	Apprentice Signature

U6482.0 Use and Maintain Tools and Equipment

General Performance Objective

Use and maintain hand tools, measuring devices and testing and troubleshooting devices by employing and servicing trade-specific hand tools and associated equipment, measuring devices and testing and troubleshooting devices for mechanical, hydraulic and pneumatic systems so that tools, equipment and devices are used for their intended purpose and are maintained at a standard of repair that is safe and functionally effective.

Skills

U6482.01 Use and maintain hand and power tools such as hammers, wrenches, drills screwdrivers and pliers by determining the correct tool for the job, selecting the tool and required components, documenting use in a tool-control system, testing it, applying it to the job, replacing consumables and user-maintainable parts so that tools are used for maintaining equipment to baseline condition and are maintained at a standard of repair and cleanliness that is safe and functionally effective.

mm/dd/yy	Trainer Print Name	*Trainer Signature
mm/dd/yy	Apprentice Print Name	Apprentice Signature

* A Trainer may be a Supervisor or the competent employee designated by the Apprentice's Sponsor.

U6482.02 Use and maintain measuring devices including those for temperature, pressure, level and flow by determining the correct device or equipment for the job, selecting the device and required components, setting up the device, testing it, applying it to the job, identifying deficiencies and replacing any consumables and user-maintainable parts so that devices are used for their intended purposes and are maintained at a standard of repair, cleanliness and accurate calibration that is safe and functionally effective.

mm/dd/yy	Trainer Print Name	*Trainer Signature
mm/dd/yy	Apprentice Print Name	Apprentice Signature

U6482.03 Use and maintain testing devices for processing systems such as those for temperature, pressure, level, flow, gas concentration, liquid concentration, density and specific gravity by determining the correct device or equipment and components, setting it up and testing it, monitoring and adjusting its operation, recording results, replacing consumables and usermaintainable parts so that the devices are used for their intended purposes and are maintained at a standard of repair and accurate calibration that is safe and functionally effective.

mm/dd/yy	Trainer Print Name	*Trainer Signature
mm/dd/yy	Apprentice Print Name	Apprentice Signature

U6483.0 Maintain Food Safety

General Performance Objective

Implement food safety and contamination control procedures, identifying food safety violations and undertaking contamination prevention, detection and removal procedures in accordance with recommended industry prevention and control measures.

Skills

U6483.01 Implement food safety control systems by applying recommended industry control measures in accordance with the company food safety procedure.

mm/dd/y	y Trainer Print Name	*Trainer Signature
mm/dd/y	y Apprentice Print Name	Apprentice Signature

* A Trainer may be a Supervisor or the competent employee designated by the Apprentice's Sponsor.

U6483.02 Identify food safety infractions on the manufacturing premises, in the equipment, the transportation and storage areas, the sanitation / pest control procedures and personnel behaviour in accordance with standard hazard analysis procedures.

mm/dd/yy	Trainer Print Name	*Trainer Signature
mm/dd/yy	Apprentice Print Name	Apprentice Signature

U6483.03 Undertake contamination prevention, detection, containment and removal procedures to control biological pathogens, allergens, foreign material and pests in accordance with HAACP or another food safety management system.

mm/dd/yy	Trainer Print Name	*Trainer Signature
mm/dd/yy	Apprentice Print Name	Apprentice Signature

U6484.0 Operate Raw Material Preparation and Processing Equipment

General Performance Objective

Operate raw material and ingredient preparation and processing equipment by determining materials condition; determining materials properties; processing raw materials and ingredients; monitoring yields and balances and running batch operations in accordance with required procedures, methods and company procedures and standards.

Skills

U6484.01 Determine condition of raw materials and ingredients by sampling and testing for such qualities as colour, freshness, grade, size and weight against the contracted standard so that materials are within required specification in accordance with production requirements.

mm/dd/yy	Trainer Print Name	*Trainer Signature
mm/dd/yy	Apprentice Print Name	Apprentice Signature

* A Trainer may be a Supervisor or the competent employee designated by the Apprentice's Sponsor.

U6484.02 Determine properties of raw materials and ingredients by monitoring reactions, temperatures and ingredient analysis of raw materials in accordance with standard procedures and methods.

mm/dd/yy	Trainer Print Name	*Trainer Signature
mm/dd/yy	Apprentice Print Name	Apprentice Signature

U6484.03 Process raw materials and ingredients through such operations as sorting, screening, grading, peeling, washing, cleaning, separating, weighing, mixing, blending and forming in accordance with standardized recipes or formulations and equipment and company procedures and methods.

mm/dd/yy	Trainer Print Name	*Trainer Signature
mm/dd/yy	Apprentice Print Name	Apprentice Signature

U6484.04 Monitor yields and balances of raw materials and ingredients in accordance with standard procedures and methods.

mm/dd/yy	Trainer Print Name	*Trainer Signature
mm/dd/yy	Apprentice Print Name	Apprentice Signature

U6484.05 Run batch operations using standard recipes in accordance with required procedures and methods and company procedures.

mm/dd/yy	Trainer Print Name	*Trainer Signature
mm/dd/yy	Apprentice Print Name	Apprentice Signature

U6485.0 Maintain Operation of Food Process Equipment and Components

General Performance Objective

Maintain operation of food process equipment and components by operating the equipment, servicing the equipment and troubleshooting and maintaining the operation in accordance with manufacturers' specifications and manufacturing plant standards.

Skills

U6485.01 Operate food process equipment by setting it up, testing it, monitoring and adjusting its operation, confirming output and replenishing consumables so that the operation and output of the equipment/machinery meet the manufacturer's specifications and company operational requirements.

mm/dd/yy	Trainer Print Name	*Trainer Signature
mm/dd/yy	Apprentice Print Name	Apprentice Signature

* A Trainer may be a Supervisor or the competent employee designated by the Apprentice's Sponsor.

U6485.02 Service food process equipment by adjusting, cleaning, lubricating and carrying out minor operator-level adjustments and repairs on line equipment such as those for liquid, gas and material conveyance and control; heat transfer; size reduction, mixing and forming; separation and decontamination in accordance with manufacturer's specifications and company standards.

mm/dd/yy	Trainer Print Name	*Trainer Signature
mm/dd/yy	Apprentice Print Name	Apprentice Signature

U6485.03 Troubleshoot and maintain process equipment by monitoring the operation of equipment and carrying out routine or emergency maintenance on operator maintainable equipment such as that for liquid, gas and materials conveyance and control; heat transfer; size reduction, mixing and forming; separation and decontamination in accordance with manufacturer's specifications and company standards.

mm/dd/yy	Trainer Print Name	*Trainer Signature
mm/dd/yy	Apprentice Print Name	Apprentice Signature

U6486.0 Control Process Operations

General Performance Objective

Control process operations by starting up and shutting down process operations, packaging operations and utilities operations; performing troubleshooting procedures on process operations and shut down, isolate and prepare process units or production equipment for maintenance in accordance with equipment manufacturers' requirements and company procedures and standards.

Skills

U6486.01 Start up and shut down food process operations for product or equipment changeovers and other operations such as size reduction; component separation; mixing; forming; heat transfer; decontamination, packaging and other processing operations such as coating, carbonation, fermentation and soaking in accordance with pre start-up safety review procedures and company specifications and standards.

mm/dd/yy	Trainer Print Name	*Trainer Signature
mm/dd/yy	Apprentice Print Name	Apprentice Signature

* A Trainer may be a Supervisor or the competent employee designated by the Apprentice's Sponsor.

U6486.02 Start up and shut down packaging operations including those using textiles, wood, metal, glass, plastic, film and paper or board packaging materials in accordance with company procedures and standards.

mm/dd/yy	Trainer Print Name	*Trainer Signature
mm/dd/yy	Apprentice Print Name	Apprentice Signature

U6486.03 Start up and shut down utilities operations such as water treatment, refrigeration, vacuum, compressed air and cleaning/ sanitizing equipment as well as metal detectors and check weighers in accordance with government and company procedures and standards.

mm/dd/yy	Trainer Print Name	*Trainer Signature
mm/dd/yy	Apprentice Print Name	Apprentice Signature

U6486.04 Perform troubleshooting procedures on process operations including those for raw material supply, product analysis, assessment of process continuity and integration, pressures, flows, levels, temperatures, and output in accordance with company procedures.

mm/dd/yy	Trainer Print Name	*Trainer Signature
mm/dd/yy	Apprentice Print Name	Apprentice Signature

U6486.05 Shut down, isolate and prepare process units or production equipment for maintenance or repair in accordance with company procedures and standards.

mm/dd/yy	Trainer Print Name	*Trainer Signature
mm/dd/yy	Apprentice Print Name	Apprentice Signature

U6487.0 Carry Out Process Control Procedures

General Performance Objective

Carry out process control procedures and checks and record data on process operations in accordance with company procedures and standards.

Skills

U6487.01 Carry out process control or procedure check in accordance with company procedures and standards.

mm/dd/yy	Trainer Print Name	*Trainer Signature
mm/dd/yy	Apprentice Print Name	Apprentice Signature

* A Trainer may be a Supervisor or the competent employee designated by the Apprentice's Sponsor.

U6487.02 Record process control or procedure check data and complete required documentation in accordance with company procedures and standards.

m	nm/dd/yy	Trainer Print Name	*Trainer Signature
r	nm/dd/yy	Apprentice Print Name	Apprentice Signature

Curriculum Learning Outcomes

In-school training is a maximum of 300 hours or may be completed by approved, self-paced correspondence learning.

Level 1	
S0223	 Food Safety and Security (81.0 hours) Explain how GMP programs are implemented Develop documented programs for food safety Describe procedures for implementing sanitation, pest control and chemical control in food processing Describe procedures for implementing traceability of products, product holds and critical issues management Identify means of developing product information and consumer awareness Develop a process control safety program including food safety hazards, HACCP and a plant specific plan Identify required storage and distribution specifications, temperatures and lot numbers Identify required storage and distribution specifications, temperatures and lot numbers Identify record and document control procedures Describe how facilities and equipment are designed to reduce contamination Identify record and document control procedures Describe food safety procedures when performing maintenance functions Carry out a food safety audit Carry out basic laboratory procedures Describe roles and responsibilities of government, customer and third parties for food safety
S0224	 Environmental (6.0 hours) Identify procedures for emergency response and spill management Describe regulations for waste management & disposal Total Level 1 - 87.0 hours

Level 2

S0225 Electrical and Instrumentation (96.0 hours)

- Describe electrical safe work practices
- Develop trouble shooting procedures for electrical equipment
- Phase 1 Describe basic electrical theory
- Phase 2 Identify electrical machines and controls
- Phase 3 Maintain automatic system controls (AC/DC drives)
- Phase 4 Maintain PLC control systems
- Phase 5 Use basic Control Logix system
- Interpret instrumentation systems
- Use instrumentation and digital control systems

S0226 Mechanical (39.0 hours)

- Carry out safe work practices
- Apply troubleshooting procedures
- Identify application of tools and equipment
- Describe the function of conveyors & conveyor systems
- Describe the application of pneumatics in food processing systems
- Describe the application of hydraulics in food processing systems
- Identify work order management procedures
- Identify fundamental lubrication procedures

S0227 Communication and Computer Skills (18.0 hours)

- Use Word and Excel programs in general business environment
- Write reports and use effective communications

Total Level 2 - 153.0 hours

Level 3

S0228 Continuous Quality Improvement (60.0 hours)

- Describe basic lean and Total Productive Management (TPM) Concepts
- Describe operator preventive maintenance procedures
- Describe equipment failure analysis
- Describe energy management programs
- Apply problem solving techniques
- Apply statistical process control
- Describe Six Sigma concepts

Total Level 3 - 60.0 hours

In-School Total Hours - 300.0 hours

Definitions

Apprentice

- An individual who, pursuant to a registered Training Agreement, is receiving or is to receive training in a trade that is required as part of an apprenticeship program
- Holds a Training Agreement in either a compulsory or non-compulsory trade;
- Are subject to any ratios that have been set out in regulation and or recommended by industry for their trade(s);
- Remain as an Apprentice until they receive their Certificate of Apprenticeship

BOSTA

Building Opportunities in the Skilled Trades Act, 2021 (BOSTA)

Certificate of Apprenticeship (C of A)

A certificate issued to individuals who have demonstrated that they have completed an apprenticeship program in Ontario.

Certificate of Qualification (C of Q)

A certificate issued to an individual who has completed an apprenticeship or equivalent AND passed the Certificate of Qualification examination.

Competence

The ability of an individual to perform a skill, consistently without assistance, in the workplace as set out in the Logbook.

Competency Analysis Profile (CAP Chart)

A chart that identifies the training needs of an individual trade and details the skills/skill sets that must be demonstrated during an apprenticeship program.

Journeyperson

Journeyperson means an individual who holds a certificate of qualification (in a compulsory or non-compulsory trade) and/or an individual who practices as a journeyperson in a non-compulsory trade who does not hold a certificate of qualification and has equivalent experience in that trade.

Mandatory Skill

Status assigned to unshaded individual skills, skill sets or general performance objectives which must be signed-off for the Apprentice to complete their program.

Optional Skill

Status assigned to shaded individual skills, skills sets or general performance objectives for which sign-off is not required for the Apprentice to complete the program.

Provisional Certificates of Qualification

- A Provisional Certificate of Qualification is issued to an individual who has obtained a Certificate of Apprenticeship (in both compulsory and non-compulsory trades) in a program that has a Certificate of Qualification examination, to which the individual has not yet passed the Certificate of Qualification examination.
- A Provisional Certificate of Qualification shall have the prescribed term or, if no term is prescribed, a term of one year.
- In a compulsory trade, the Provisional Certificate of Qualification allows a person to continue working legally in the trade for up to 12 months while they work to pass the certifying exam.
- Individuals with a Provisional Certificate of Qualification are subject to any ratios that have been set out for their trade(s).

Ratios

For the purpose of an Apprenticeship program, a ratio is the maximum number of Journeypersons to Apprentices. The purpose of ratios is to provide consistent supervision, training and continuity of work.

Sign-off

Signature of the Sponsor of record, or an individual to whom that Sponsor has delegated signing authority, (e.g. Trainer) indicating an Apprentice's demonstration of competence.

Skill

Individual competency/task described in the Logbook.

Skill Sets

Group or selection of individual skills found in the Logbook.

Skill Set Completion for Sponsors

Listing for all skill sets and includes space for sign-off by Sponsor of record.

Sponsor

Means a person that has entered into a registered Training Agreement under which the person is required to ensure that an individual is provided with workplace-based training in a trade as part of an apprenticeship program.

Sponsor of Record

Refers to the Sponsor documented as being signatory to the registered Training Agreement or Contract of Apprenticeship. In order for a Sponsor to be considered for the training of Apprentices, they must identify that the workplace has qualified persons or the equivalent on site, and can identify that the workplace has the tools, equipment, materials, and processes which have been identified by the Industry representatives for the trade.

Trainer

An individual who oversees the performance of a task and sets the workplace expectations and practices for the Apprentice. For a compulsory trade, a qualified Trainer is an individual who holds a Certificate of Qualification. In a non-compulsory trade, a Trainer is an individual who either holds a CofQ, CofA, or is considered equivalent.

Ready to Write Your Exam?

Many of the skilled trades in Ontario have a final certification examination that you must pass to become certified in your trade. Passing the examination gives you the right to hold yourself out as a Journeyperson and receive a Certificate of Qualification in your trade.

There are two types of trade certification examinations in Ontario:

- 1. Provincial (Ontario) examinations which lead to a Certificate of Qualification.
- 2. Red Seal examinations which lead to a Certificate of Qualification with an Interprovincial Red Seal endorsement.

If a trade is designated as Red Seal in Ontario, you will be writing the Red Seal examination. To access the Red Seal preparation guide please visit: <u>red-seal.ca</u>

Ontario's Exam Preparation Guide

Exam Resources – Skilled Trades Ontario

Basic Examination Details for You to Know

- You will have up to four hours to write your examination.
- Accommodations must be requested and approved prior to scheduling your examination.
- You can leave the examination centre if you complete the examination in less than four hours.
- Exam questions are multiple choice with four options from which you must choose the correct answer. Your examination may have between 90 and 150 multiple choice questions.
- You need a mark of 70% to pass.

Scheduling Your Examination

The examination scheduling process is currently outlined in detail on the Skilled Trades Ontario website: <u>Exam Scheduling – Skilled Trades Ontario</u>

Remember these 3 basic steps:

- 1. Confirm your eligibility to write the examination with Skilled Trades Ontario.
- 2. Contact Client Services at Skilled Trades Ontario to pay your examination fee.
- Contact the local Service Delivery Office to schedule your examination in their examination centre: <u>https://www.ontario.ca/page/employment-ontarioapprenticeship-offices</u>

Instructions for Recording a Change in Sponsor

- 1. Record your first sponsor's information in Sponsor Record #1 this would be the sponsor who has signed your initial apprenticeship Training Agreement for this trade.
- 2. If you do change sponsors prior to completing this apprenticeship, please contact your local Service Delivery Office immediately to update your sponsor record.
- 3. Please make sure you record all the information regarding any additional sponsors of record towards your apprenticeship using the Sponsor Records on the following pages (if applicable).

You must fill out a Change of Sponsor Record each time you change your sponsor.

Sponsor Record #1

Sponsor Information		
Apprentice Name		
Training Agreement #		Date (mm/dd/yy)
Sponsor Name		
Address		
Telephone		
E-mail Address		

Summary of Training	
Employment Start Date	
Employment End Date	
Total hours of training & instruction between dates of employment.	
Skill Sets Completed	

As the Sponsor, I hereby confirm that the above information is true and accurate to the best of my knowledge.

Signature: _____ Date: (mm/dd/yy) _____

The Sponsor is required to sign-off and date the skills after the Apprentice has proven competence in those skills. However, if a skill is shaded, it is optional and does not need to be signed-off.

*If you need additional copies of the Sponsor Record, visit <u>SkilledTradesOntario.ca</u> and search Sponsor Record Form.

Change of Sponsor Record #2

Sponsor Information		
Apprentice Name		
Training Agreement #		Date (mm/dd/yy)
Sponsor Name		
Address		
Telephone		
E-mail Address		

Summary of Training	
Employment Start Date	
Employment End Date	
Total hours of training & instruction between dates of employment.	
Skill Sets Completed	

As the Sponsor, I hereby confirm that the above information is true and accurate to the best of my knowledge.

Signature: _____ Date: (mm/dd/yy) _____

The Sponsor is required to sign-off and date the skills after the Apprentice has proven competence in those skills. However, if a skill is shaded, it is optional and does not need to be signed-off.

*If you need additional copies of the Sponsor Record, visit SkilledTradesOntario.ca and search Sponsor Record Form.

Change of Sponsor Record #3

Sponsor Information		
Apprentice Name		
Training Agreement #		Date (mm/dd/yy)
Sponsor Name		
Address		
Telephone		
E-mail Address		

Summary of Training	
Employment Start Date	
Employment End Date	
Total hours of training & instruction between dates of employment.	
Skill Sets Completed	

As the Sponsor, I hereby confirm that the above information is true and accurate to the best of my knowledge.

Signature: Date: (mm/dd/yy)

The Sponsor is required to sign-off and date the skills after the Apprentice has proven competence in those skills. However, if a skill is shaded, it is optional and does not need to be signed-off.

*If you need additional copies of the Sponsor Record, visit SkilledTradesOntario.ca and search Sponsor Record Form.

Change of Sponsor Record #4

Sponsor Information			
Apprentice Name			
Training Agreement #		Date (mm/dd/yy)	
Sponsor Name			
Address			
Telephone			
E-mail Address			

Summary of Training		
Employment Start Date		
Employment End Date		
Total hours of training & instruction between dates of employment.		
Skill Sets Completed		

As the Sponsor, I hereby confirm that the above information is true and accurate to the best of my knowledge.

Signature: Date: (mm/dd/yy)

The Sponsor is required to sign-off and date the skills after the Apprentice has proven competence in those skills. However, if a skill is shaded, it is optional and does not need to be signed-off.

*If you need additional copies of the Sponsor Record, visit SkilledTradesOntario.ca and search Sponsor Record Form.

Appendix A — Instructions for Apprenticeship Program Completion

Once an Apprentice has completed all the classroom training and benchmark on-the-job hours specified for the trade and has acquired all the mandatory skills included in this Logbook.

The Apprentice and the Sponsor complete the Apprentice Completion Form and the Skill Set Completion for Sponsors Form located on the following pages.

- 1. They sign the forms and submit them to their local Service Delivery Office. To find the closest office, check the contact information at <u>ontario.ca/page/employment-ontario-apprenticeship-offices</u> or call the Employment Ontario toll free number at (1-800-387-5656).
- 2. For All Trades: All mandatory skills (or the combination indicated in the completion requirements for the trade) in the Logbook must be signed-off. The recommended hours are a benchmark. If the Sponsor is completing the Apprentice before the industry recommended training hours are done, staff may request further information regarding the Apprentice's on-the-job training. An example of a request would be a letter from the Sponsor confirming the Apprentice worked for some time in the trade before the initial Training Agreement was registered, thereby acquiring some skills beforehand.

If Apprentices are submitting the completion request form and supporting documentation to their local Service Delivery Office by mail, fax, or email (as a scanned document), they should not include their Logbook; if they are presenting this form in person at the local Service Delivery Office, they should bring their Logbook with them.

After staff verifies all the information in the completion request, they may contact either the Apprentice or the Sponsor for further information or documentation. Once the completion has been confirmed, the local Service Delivery Office will issue a Certificate of Apprenticeship to the Apprentice.

Skilled Trades Ontario will receive notification of this completion.

- If the Apprentice has completed a program in a **compulsory trade**, Skilled Trades Ontario will automatically register the Apprentice for a Provisional Certificate of Qualification to continue to work legally for one year while preparing for the certification examination.
- If an Apprentice completes their apprenticeship in a **non-compulsory trade** and there is a Certificate of Qualification exam, they must write and pass the exam to receive a Certificate of Qualification from Skilled Trades Ontario.

For permission to schedule an exam once completion is confirmed, the individual must first contact the Skilled Trades Ontario Client Services Department at 647-847-3000 or toll free at 1-855-299-0028 to pay the certification examination fee. Once you have paid your exam fee with Skilled Trades Ontario, book your exam by contacting your nearest Employment Ontario local Service Delivery Office.

Appendix B — Apprentice Completion Form

Please fill out both sides of this form, including the Skill Set Completion for Sponsors (see back of form). Once both sides are completed, submit the form to your local Service Delivery Office (find contact information at <u>ontario.ca/page/employment-ontario-apprenticeship-offices</u> or by calling Employment Ontario at (1-800-387-5656).

Apprentice Information		
Name (print)		
Client ID # Issued by Ministry		
Telephone Number(s)		

Sponsor Information	
Legal Name	
Address	
Telephone Number(s)	
Sponsor's Signing Authority (print name)	
E-mail Address	

Program Information			
Trade Name			
Number of hours required as per Training Agreement <i>(hours-based trades only)</i>			
Hours completed? (documentation attached)	Yes()	No()	Not applicable()
Classroom training completed or exempt?	Yes ()	No()	Not applicable()

I hereby confirm that the information submitted on both sides of this form is true and accurate.

Χ_

X_____ Apprentice's Signature Date

Appendix C — Skill Set Completion for Sponsors

You will find the skill set numbers and titles in the Logbook's Table of Contents. By signing off each skill set in the table below, you are providing final confirmation, as the Apprentice's Sponsor, that the Apprentice has demonstrated competency in all the mandatory skills included in the skill set.

Skill Set #	Skill Set Title	Signing Authority Signature
U6480.0	Work Safely	
U6481.0	Employ job information resources	
U6482.0	Use and maintain tools and equipment	
U6483.0	Maintain food safety	
U6484.0	Operate raw materials preparation equipment	
U6485.0	Maintain operation of food process equipment and components	
U6486.0	Control process operations	
U6487.0	Carry out process control procedures	

Skill Set Completion Form

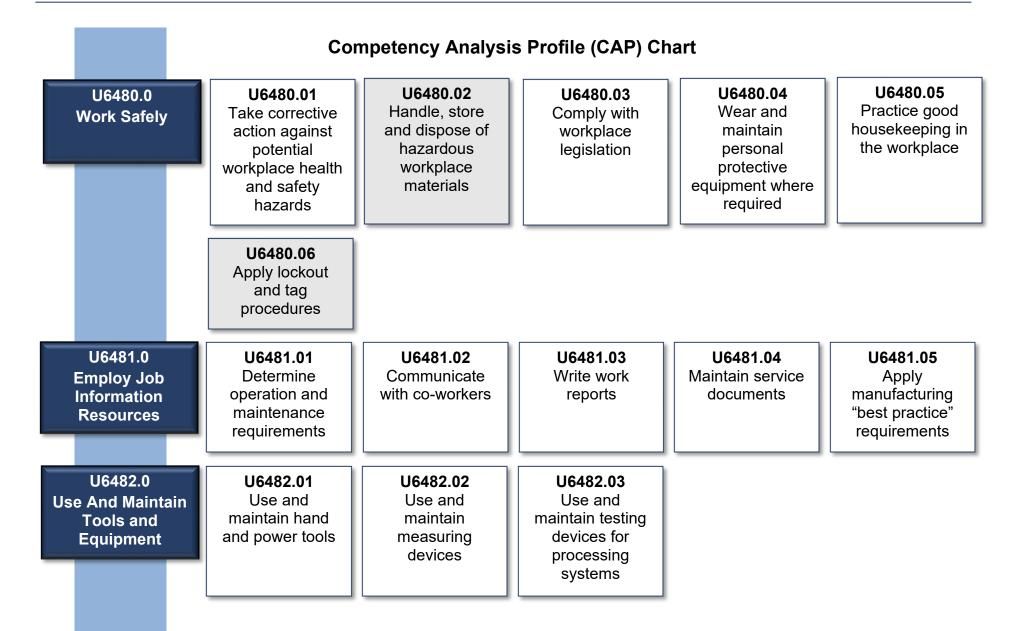
Learning Outcomes Completion Form

Skill Set #	Skill Set Title	Signing Authority Signature
S0223	Food Safety and Security	
S0224	Environmental	
S0225	Electrical and Instrumentation	
S0226	Mechanical	
S0227	Communication and Computer Skills	
S0228	Continuous Quality Improvement	

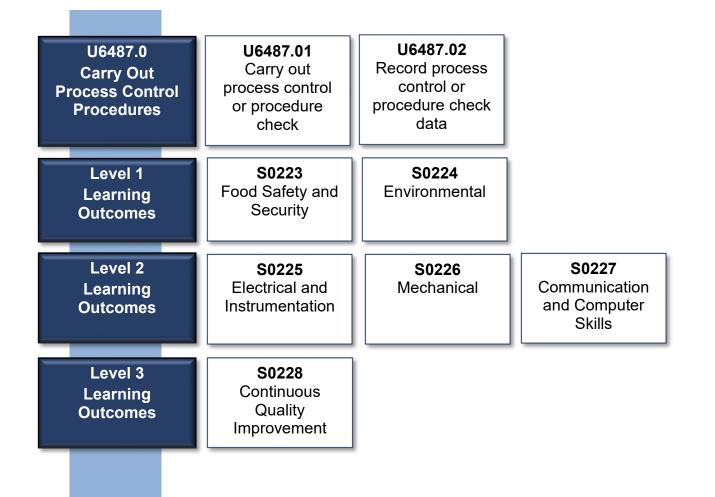
Ministry of Labour, Immigration, Training and Skills Development use only:			
Sponsor verified as most recent sponsor of record:		Yes()	No ()
Documentation to support completion of hours attached:		Yes()	No ()
Completion of classroom training verified:		Yes ()	No ()
Staff Name	_Signature		
Date			

Appendix D — Local Service Delivery Offices in Ontario For current office listings visit: <u>ontario.ca/page/employment-Ontario-apprenticeship-offices</u>

Location	Contact	Location	Contact
Barrie 705-737-1431	55 Cedar Pointe Dr Unit 609, Barrie, ON L4N 5R7	Marathon 807-346-1550	52 Peninsula Road, Suite 103 Marathon, Ontario, P0T 2E0
Belleville 613-968-5558 1-800-953-6885	135 North Front St, Belleville, ON K8P 3B5	Markham 905-513-2695	140 Allstate Parkway, Suite 505, Markham, Ontario L3R 5Y8
Brantford 519-756-5197	505 Park Rd North Suite 201, Brantford, ON N3R 7K8	North Bay 705-495-8515 1-800-236-0744	200 First Ave West, North Bay, ON P1B 3B9
Chatham 519-354-2766 1-800-214-8284	870 Richmond St West 1st Floor, Chatham, ON N7M 5J5	Ottawa 613-731-7100 1-877-221-1220	Preston Square, 347 Preston Street, Suite 310, Ottawa, ON K1S 3H8
Cornwall 613-938-9702 1-877-668-6604	132 Second St East Ste 202, Cornwall, ON K6H 1Y4	Owen Sound 519-376-5790 1-800-838-9468	1450 1st Ave West, Suite 100, Owen Sound, ON N4K 6W2
Dryden 807-456-2665 1-800-734-9572	Provincial Government Building, 479 Government St, Dryden, ON P8N 3K9	Peel 905-279-7333 1-800-736-5520	The Emerald Centre, 10 Kingsbridge Garden Circle, Suite 404, Mississauga, ON L5R 3K6
Durham 905-433-0595 1-800-461-4608	78 Richmond Street West, Oshawa, ON L1G 1E1	Pembroke 613-735-3911 1-800-807-0227	615 Pembroke St East, Pembroke, ON K8A 3L7
Elliot Lake 1-800-236-8817	50 Hillside Dr North, Elliot Lake, ON P5A 1X4	Peterborough 705-745-1918 1-877-433-6555	901 Lansdowne St West, Peterborough, ON K9J 1Z5
Fort Frances 807-274-8634	922 Scott St 2nd Flr, Fort Frances, ON P9A 1J4	Sarnia 519-542-7705 1-800-363-8453	Bayside Mall, 150 Christina St North, Sarnia, ON N7T 7W5
Geraldton 807-854-1966	208 Beamish Avenue West Geraldton, Ontario P0T 1M0	Sault Ste. Marie 705-945-6815 1-800-236-8817	477 Queen St East 4th Flr, Sault Ste Marie, ON P6A 1Z5
Halton 905-842-5105 1-844-901-5105	700 Dorval Dr., Suite 201, Oakville, ON L6K 3V3	St Catharines 905-704-2991 1-800-263-4475	Garden City Tower, 301 St Paul St East, 10th Flr, St Catharines, ON L2R 7R4
Hamilton 905-521-7764 1-800-668-4479	Ellen Fairclough Bldg, 119 King St West 8th Flr, Hamilton, ON L8P 4Y7	Sudbury 705-564-3030 1-800-603-5999	159 Cedar St Ste 506, Sudbury, ON P3E 6A5
Kapuskasing 705-465-5785 705-235-1950	Ontario Government Complex, 122 Government Rd West, Kapuskasing, ON P5N 2X8	Thunder Bay 807-346-1550 1-800-439-5493	189 Red River Rd Suite 103, Thunder Bay, ON P7B 1A2
Kenora 807-468-2879 1-800-734-9572	227 1/2 Second St South, Kenora, ON P9N 1G4	Timmins 705-235-1950 1-877-275-5139	Ontario Government Complex, 5520 Highway 101 East Wing B, South Porcupine, ON P0N 1H0
Kingston 613-548-1151 1-866-973-4043	Alliance Business Centre, 299 Concession St Ste 201, Kingston, ON K7K 2B9	Toronto Centre 416-927-7366 1-800-387-5656	2 St Clair West, 11 th floor Toronto, ON M4A 1L5
Kitchener 519-653-5758 1-866-877-0099	4275 King St East, Kitchener, ON N2P 2E9	Toronto South 416-326-5800	625 Church St 1st Fl, Toronto, ON M7A 2B5
London 519-675-7788 1-800-265-1050	1200 Commissioners Rd E, Unit 72, London, ON N5Z 4R3	Windsor 519-973-1441	Roundhouse Centre, 3155 Howard Ave 2nd Fl, Suite 200, Windsor, ON N8X 4Y8



U6483.0 Maintain Food Safety	U6483.01 Implement food safety control systems	U6483.02 Identify food safety infractions	U6483.03 Undertake contamination prevention, detection, containment and removal procedures		
U6484.0 Operate Raw Material Preparation and Processing Equipment	U6484.01 Determine condition of raw materials and ingredients	U6484.02 Determine properties of raw materials and ingredients	U6484.03 Process raw materials and ingredients	U6484.04 Monitor yields and balances	U6484.05 Run batch operations
U6485.0 Maintain Operation of Food Process Equipment and Components	U6485.01 Operate food process equipment	U6485.02 Service food process equipment	U6485.03 Troubleshoot and maintain process equipment		
U6486.0 Control Process Operations	U6486.01 Start up and shut down food process operations	U6486.02 Start up and shut down packaging operations	U6486.03 Start up and shut down utilities operations	U6486.04 Perform troubleshooting procedures on process operations	U6486.05 Shut down, isolate and prepare process units or production equipment



Note	9S

Completing Your Apprenticeship Program

Once your sponsor agrees you are competent in the required skills, your hours are complete and you have completed all the levels of classroom training required for your trade:

- Follow the completion instructions on the Completion Form (Appendix A) in the Logbook.
- Answer any questions that MLITSD staff may have and provide any additional completion documentation that may be required.
- Once completion is confirmed, MLITSD will issue you a Certificate of Apprenticeship and notify Skilled Trades Ontario.

After Your Apprenticeship

If you are in a trade with a certification exam, Skilled Trades Ontario will receive notice of your completion.

For compulsory trades, you will be issued a Provisional Certificate of Qualification which will allow you to work legally for up to 12 months until you write and pass your examination.

For a non-compulsory trade, once you pass your examination, you will be issued a Certificate of Qualification for your trade.

Preparing For Your Exam

- To pay for a Certificate of Qualification examination, contact Skilled Trades Ontario Client Services Department at: 647-847-3000 or toll free at 1-855-299-0028
- **To schedule your exam:** Once you have paid, contact your local Service Delivery Office to book your exam.
- Download Skilled Trades Ontario exam preparation guide at: <u>Exam Resources – Skilled Trades Ontario</u> and/or view the exam preparation guide for Red Seal trades at: <u>red-seal.ca</u>



SkilledTradesOntario.ca